DATASHEET

0.8mm Height Flat Top Phototransistor PT19-21B/L41/TR8



Features

- Fast response time
- High photo sensitivity
- Small junction capacitance
- Pb free
- The product itself will remain within RoHS compliant version.

Descriptions

• PT19-21B/L41/TR8 is a phototransistor in miniature SMD package which is molded in a black with flat top view lens. The device is Spectrally matched to visible and infrared emitting diode.

Applications

- Miniature switch
- Counters and sorter
- Position sensor
- Infrared applied system
- Encoder

Device Selection Guide

Part Category	Chip Material	Lens Color
РТ	Silicon	Black

Copyright © 2013, Everlight All Rights Reserved. Release Date : 2013/6/18. Issue No: DPT-0000302 . Rev:2

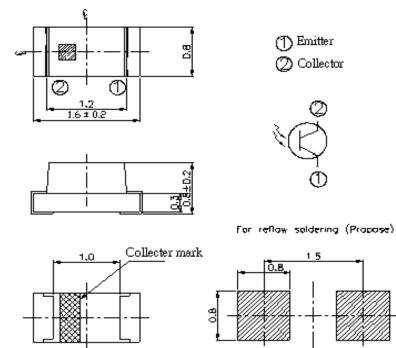
www.everlight.com

Revision : 2 LifecyclePhase: 正式發行 Approved Release Date:2013-07-05 13:44:10.0 Expired Period: Forever

EVERLIGHT

EVERLIGHT

Package Dimensions



Notes: 1.All dimensions are in millimeters

2.Tolerances unless dimensions ±0.1mm

Absolute Maximum Ratings (Ta=25)

Parameter	Symbol Rating		Units	
Collector-Emitter Voltage	V _{CEO}	30	V	
Emitter-Collector-Voltage	V _{ECO}	5	V	
Collector Current	I _C	20	mA	
Operating Temperature	T _{opr}	-25 ~ +85		
Storage Temperature	T _{stg}	$-40 \sim +85$		
Soldering Temperature *1	T _{sol}	260		
Power Dissipation at(or below) 25 Free Air Temperature	P _d	75	mW	

Notes: *1:Soldering time 5 seconds.

www.everlight.com

Revision : 2 LifecyclePhase: Approved

EVERLIGHT

Electro-Optical Characteristics (Ta=25)

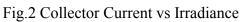
Parameter	Symbol	Condition	Min	Тур	Max	Unit
Rang Of Spectral Bandwidth	$\lambda_{0.5}$		730		1100	nm
Wavelength Of Peak Sensitivity	$\lambda_{ m P}$	λ _P		940		nm
Collector-Emitter Breakdown Voltage	BV _{CEO}	$I_{C}=100\mu A$ Ee=0mW/cm ²	30			V
Emitter-Collector Breakdown Voltage	BV _{ECO}	$I_{E}=100\mu A$ Ee=0mW/cm ²	5			V
Collector-Emitter Saturation Voltage	V _{CE(sat)}	I _C =2mA Ee=1m W/cm ²			0.4	V
Collector Dark Current	I _{CEO}	$\begin{array}{c} V_{CE}=20V\\ Ee=0mW/cm^2 \end{array} $			100	nA
On State Collector Current	I _{C(ON)}	$V_{CE}=5V$ Ee=1mW /cm ²	0.3	0.6	X	mA

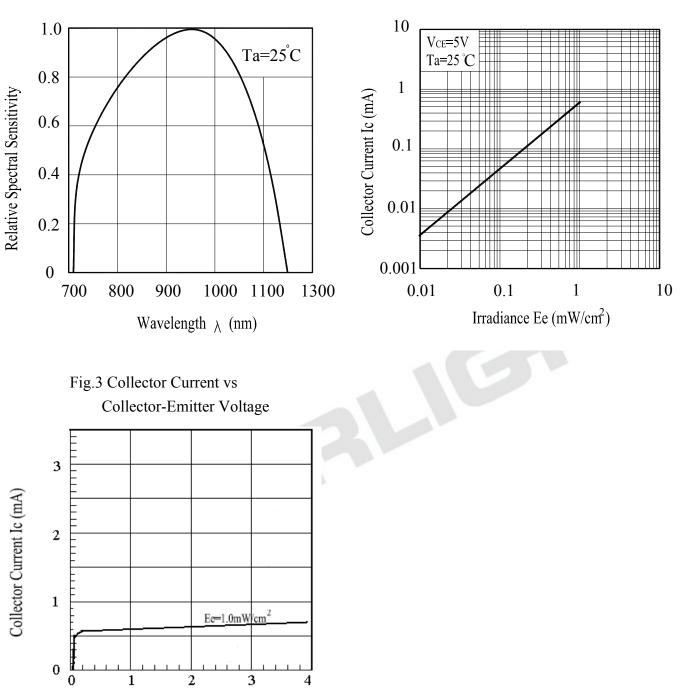
Revision : 2 LifecyclePhase: Approved

EVERLIGHT

Typical Electro-Optical Characteristics Curves

Fig.1 Spectral Sensitivity





Collector-Emitter Voltage VCE (V)

Revision : 2 LifecyclePhase: Approved

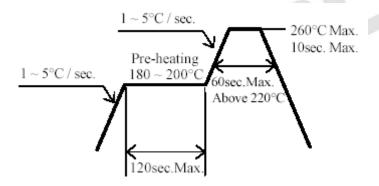
EVERLIGHT

Precautions For Use

1. Over-current-proof

Customer must apply resistors for protection, otherwise slight voltage shift will cause big current change (Burn out will happen).

- 2. Storage
 - 2.1 Do not open moisture proof bag before the products are ready to use.
 - 2.2 Before opening the package, the LEDs should be kept at 30 or less and 90%RH or less.
 - 2.3 The LEDs should be used within a year.
 - 2.4 After opening the package, the LEDs should be kept at 30 or less and 60%RH or less.
 - 2.5 The LEDs should be used within 168 hours (7 days) after opening the package.
 - 2.6 If the moisture absorbent material (silica gel) has faded away or the LEDs have exceeded the storage time, baking treatment should be performed using the following conditions.Baking treatment : 60±5 for 24 hours.
- 3. Soldering Condition
- 3.1 Pb-free solder temperature profile



- 3.2 Reflow soldering should not be done more than two times.
- 3.3 When soldering, do not put stress on the LEDs during heating.
- 3.4 After soldering, do not warp the circuit board.

Revision : 2 LifecyclePhase: Approved

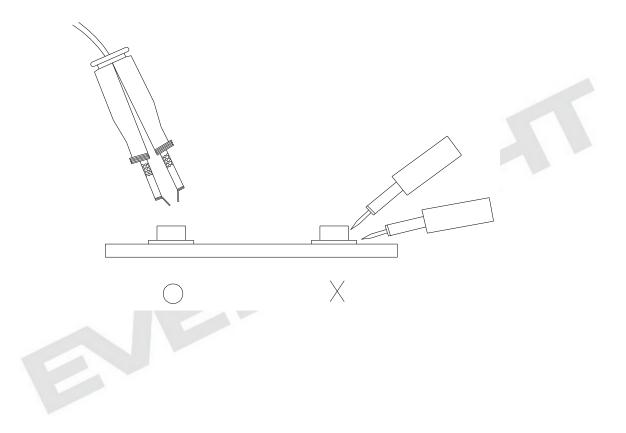
EVERLIGHT

4. Soldering Iron

Each terminal is to go to the tip of soldering iron temperature less than 350 for 3 seconds within once in less than the soldering iron capacity 25W. Leave two seconds and more intervals, and do soldering of each terminal. Be careful because the damage of the product is often started at the time of the hand solder.

5.Repairing

Repair should not be done after the LEDs have been soldered. When repairing is unavoidable, a double-head soldering iron should be used (as below figure). It should be confirmed beforehand whether the characteristics of the LEDs will or will not be damaged by repairing.

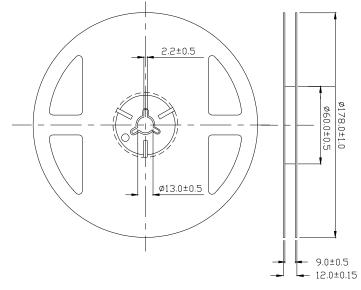


www.everlight.com

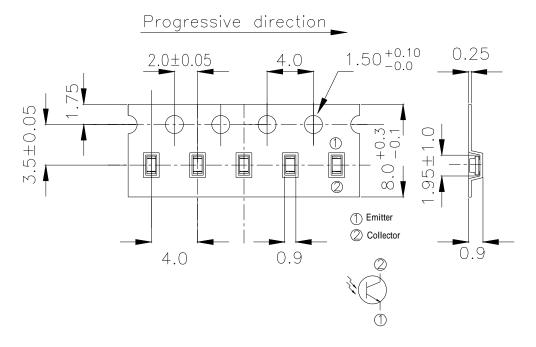
Revision : 2 LifecyclePhase: Approved

EVERLIGHT

Package Dimensions



Note: The tolerances unless mentioned are ±0.1, unit=mm. Carrier Taping Dimensions: Loaded Quantity 3000PCS/Reel



Note: The tolerances unless mentioned is ± 0.1 mm, Unit = mm

Revision : 2 LifecyclePhase: 正式發行 Approved

7

EVERLIGHT

Label Form Specification



CPN: Customer's Production Number P/N : Production Number QTY: Packing Quantity CAT: Ranks HUE: Peak Wavelength REF: Reference LOT No: Lot Number

Notes

- 1. Above specification may be changed without notice. EVERLIGHT will reserve authority on material change for above specification.
- 2. When using this product, please observe the absolute maximum ratings and the instructions for using outlined in these specification sheets. EVERLIGHT assumes no responsibility for any damage resulting from use of the product which does not comply with the absolute maximum ratings and the instructions included in these specification sheets.
- 3. These specification sheets include materials protected under copyright of EVERLIGHT corporation. Please don't reproduce or cause anyone to reproduce them without EVERLIGHT's consent.

EVERLIGHT ELECTRONICS CO., LTD. Office: No. 6-8, Zhonghua Rd., Shulin Dist.,

New Taipei City 23860, Taiwan

Tel: 886-2-2685-6688 Fax: 886-2685-2699 , 6897

http://www.everlight.com

8

Copyright © 2013, Everlight All Rights Reserved. Release Date : 2013/6/18. Issue No: DPT-0000302 . Rev:2

www.everlight.com

Revision : 2 LifecyclePhase: Approved